
Print Date: 5/2/2014 Page: 1



Date Received at Chancellor's Office

lor's Office d by

of Approval

Facilities Master Plan





### **PURPOSE**

The Hartnell Community College District continues to develop and refine its district-wide process for master planning of academic, facilities, and budget strategies. The Facilities Master Plan is currently in Haber(n)11ob tco shti.ENT

2.	g ,				
		18 '0W ng		ı, e	T-JELLO
D in	f	Tag Colleg		g roc an	u i
come	))	nce in	iz pla uc	r. tra	t Eent
strans wax	l(	od tode <sub>vet</sub>	t. Via na	ip	o 2
The	f	h /ork	r, aı	as (	<u>i</u> t
Ha r¹°		is cent	current in the second s	the	2
by and integral		in ber 20 k	hent te	d joy	a dy.
co 😥	C	grapeve <sub>op</sub> n	ac Ce in Fi	an an	.1
					15
E <b>d∏</b> a ar ij	r d	lua ar /, th , o	rigur en la particional de la companya de la compan	tus ani	t C late
clasii Slasii	i a	g and rate io p ntra ticip <sub>ate</sub> c e nf devok	en the o	ic ou	
pr r	t	e by of de <sub>ve</sub> lo	or 6 w	c	e p
acte ex. n	h te	ne (s) a d' eval at le p	er (11 fan de	s pe	r a l
st <sub>r</sub> e	a r	ed L. wid Ja	f s tech s	a	e u î ê
tha i	al a	color ied d in r , was the dar	Covieto pa	es d a	1 5
1, 40	s s	in the second se			<b>1</b> 31
3, 11	r	O" Lew			
Th	<b>1</b>	ne <mark>z hev. b</mark>	s Te c	n (A	) ;
C <sub>a</sub> nj	)   P	dhi build <sub>id</sub> g n Hingsp)	t lyth , C us s	rei	e e
ye∵s atl ≉	) 	ensi e r	ili loga the least	eı re	it t y
Ac 1	t <sup>n</sup>	gn in it fre <sub>fre</sub> e us it fre <sub>fre</sub> e	id fin fina	es le ro	11
Pr e		on tion ti	/ S ce di	ith n on a	( ' <b>e</b>
Pr e 20 5 a	lie st	on tion stl ir Spring S	er <sup>cie</sup> r 5.		
F/C		NO DAL	1		
	J <sub>E</sub>				
1	1 1 1 1 1 1 1 1 1 1 1 1 1 1 1 1 1 1 1	tl omo e a d and e	nig ex ale a		a 56 31
2 . 3 .	111	) e tiona ja	s t le topo	es o ctio	1.
2 1	u <sub>1</sub> n		ill ies, nclaining	es ctio	ır ra ol
4 •		nsy of King (	er nd a al Fe des te	pı n e ec	a1 jū€ )f
		J 12 30 30 30 30 30	1 oil.		

Calif. Comm. Colleges	Five Year Construction Plan	5/2/2014					
Inventory of Land							
	Hartnell Joint CCD	Page 3					

List the address and acreage of every land unit owned by the district (Education Code 81821(e)). Please identify all locations, both on-campus and off-campus, grouped according to their "parent" institution. In the event the list is long or complicated, please substitute copies of college bulletins or other notices to the public which display similar information. The list should be current as of October the prior year

Address	Acreage	
Allisal Campus (Formerly East Campus) 1752 East Alisal Street Salinas, CA 93905	142.0	
Main Campus 411 Central Avenue Salinas, CA 93901	54.0	
King City Education Center 117 North 2nd Street King City, CA 93930	0.5	

	Legislative Districts						
Campus	Assembly	Senate	House				
Hartnell College	30	12	20				

Calif. Comm. Colleges

## Five Year Construction Plan

## Instructional Delivery Locations

Hartnell Joint CCD

5/2/2014 Page 4

### Address

Gonzales High School 501 Fifth Street Gonzales, CA 93451

Natividad Medical Center 1330 Natividad Road Salinas, CA 93906

Salinas Valley Memorial Hospital 450 East Romie Lane Salinas, CA 93901

Allisal Campus (Formerly East Campus) 1752 East Alisal Street Salinas, CA 93905

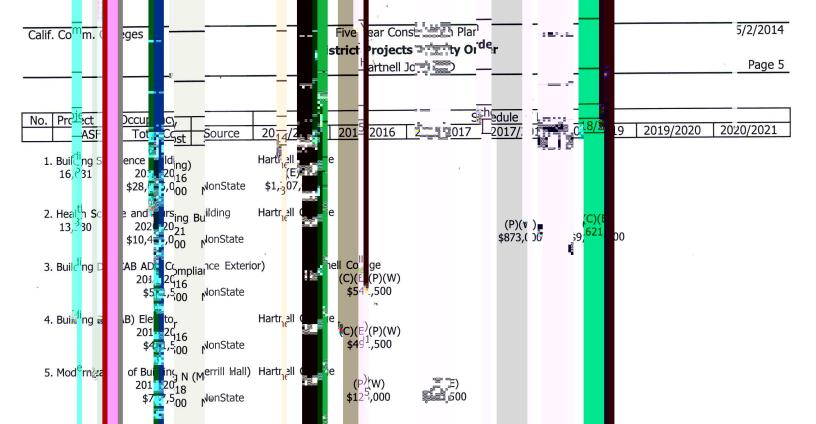
Main Campus 411 Central Avenue Salinas, CA 93901

King City Education Center 117 North 2nd Street King City, CA 93930

Soledad High School 425 Gabilan Drive Soledad, CA 93960

South Bay Regional Public Safety 4750 San Felipe Road San Jose, CA 95135

Greenfield High School 2015 S. El Camino Real Greenfield, CA 92927



Calif. Comm. Colleges	Five Year Construction Plan	5/2/2014					
District Lecture Capacity/Load Ratios							
	Hartnell Joint CCD	Page 6					

No.	Project								
	Lect ASF	WSCH Occupancy	2015/2016	2016/2017	2017/2018	2018/2019	2019/2020	2020/2021	2021/2022

1 Science Building
5,054 10,685 2015/2016
Hartnell College

2 Health Science and Nursing Building
3,442 7,277 2020/2021
Hartnell College

61,592 99%

> 68,869 92%

	2015/2016	2016/2017	2017/2018	2018/2019	2019/2020	2020/2021	2021/2022
Lecture Actual*/Projected WSCH	62,074	64,687	67,301	69,914	72,528	75,141	75,631
24,079 Cumulative Capacity	50,907	61,592	61,592	61,592	61,592	61,592	68,869
Capacity/Load Ratio	82%	95%	92%	88%	85%	82%	91%

Calif. Comm. Colleges

Calif. Comm. Colleges	Five Year Construction Plan	5/2/2014
	District Office Capacity/Load Ratios	

Hartnell Joint CCD

Page 8

o. Project Off ASF	FTE	Occupancy	2015/2016	2016/2017	2017/2018	2018/2019	2019/2020	2020/2021	2021/2022
1 Science Building 515 Hartnell College	4	2015/2016	302 116%						
2 Health Science a 4,610 Hartnell College	33							335 108%	

	2015/2016	2016/2017	2017/2018	2018/2019	2019/2020	2020/2021	2021/2022
Office Actual*/Projected FTE	261	271	280	290	300	309	311
41,731 Cumulative Capacity	298	302	302	302	302	302	335
Capacity/Load Ratio	114%	111%	108%	104%	101%	98%	108%

Calif. Comm. Colleges Five Year Construction Plan 5/2/2014

Calif. Comm. Colleges Five Year Construction Plan 5/2/2014

Calif. Comm. College	S		ive Year Construction Plan	5/2/2014	
			Hartnell Joint CCD		Page 11
District Load Distr	ibution				
Reference: Chancellor's Offi	ce Forecast				
	Instructional	Total Campus			
	Staff FTE	WSCHTot74	8nell Joint CT CCDTot748	nell 3 ET 6CT CCD	

Calif. Comm. Colleges Five Year Construction Plan 5/2/2014

### **Load Distribution and Staff Forecast**

Hartnell Joint CCD Page 12

# Instructional Load by Campus or Location Reference: Chancellor's Office Forecast

### WSCH Distributed to Campuses or Other Locations

		Actual			Projected						
Campus	2011	2012	2013	2014	2015	2016	2017	2018	2019	2020	
Hartnell Coll	ege 99,780	90,601	94,967	99,333	103,698	108,064	112,430	116,796	121,162	125,528	
Total	99,780	90,601	94,967	99,333	103,698	108,064	112,430	116,796	121,162	125,528	

### **Load Distribution and Staff Forecast**

Hartnell Joint CCD Page 13

Total District Library Load

Reference: Chancellor's Office Forecast of Day-Graded Enrollment

(a)	Total Day- Graded (b)	Number of Campuses (c)	Initial ASF (3,795/Camp) (d)	First 3,000 Day Graded (3.83/DG) (e)	Between 3k - 9k (3.39/DG) (f)	Above 9,000 (2.94/DG) (g)	Total ASF (d+e+f+g)
2014/2015	6,650	1	3,795	11,490	12,374		27,659
2015/2016	6,943	1	3,795	11,490	13,367		28,652
2016/2017	7,235	1	3,795	11,490	14,357		29,642
2017/2018	7,527	1	3,795	11,490	15,347		30,632
2018/2019	7,820	1	3,795	11,490	16,340		31,625
2019/2020	8,112	1	3,795	11,490	17,330		32,615
2020/2021	8,404	1	3,795	11,490	18,320		33,605

### Five Year Construction Plan

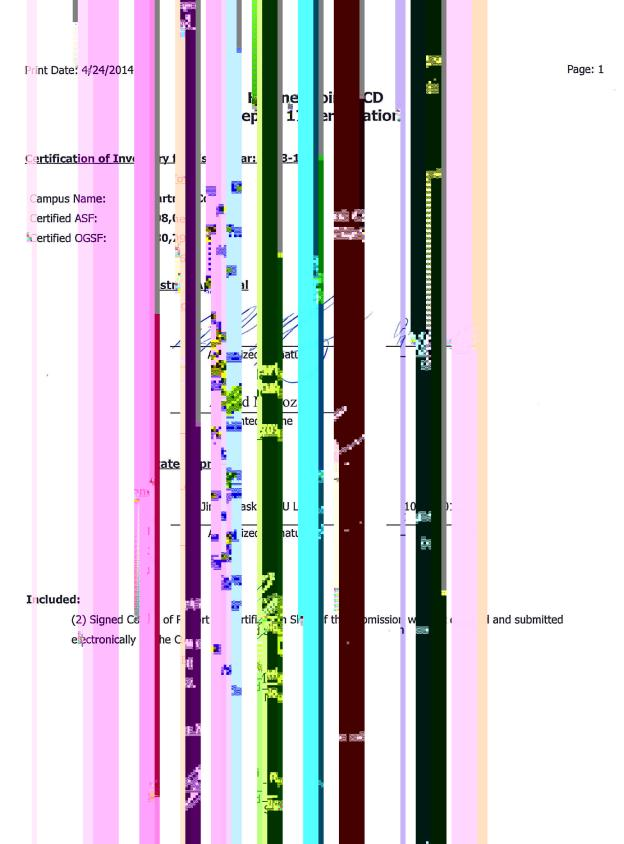
### **Load Distribution and Staff Forecast**

Hartnell Joint CCD

Calif. Comm. Colleges	Five Year Construction Plan	5/2/2014
	Load Distribution and Staff Forecast	
	Hartnell Joint CCD	Page 16

# AV, Radio, TV Load by Campus or Location Reference: Chancellor's Office Forecast of Day-Graded Enrollment


Campus	2014	2015	2016	2017	2018	2019	2020
Hartnell College	10,738 (100%)	10,957 (100%)	11,176 (100%)	11,395 (100%)	11,615 (100%)	11,834 (100%)	12,053 (100%)
Total	10,738	10,957	11,176	11,395	11,615	11,834	12,053







- (i)
- •
- 6



g / -

-

7



Calif. Comm. Colleges	Five Year Construction Plan	5/2/2014
	Campus Lecture Capacity/Load Ratios	
	Hartnell College	Page 18

No. Project							
Lect ASF WSCH Occupancy	2015/2016	2016/2017	2017/2018	2018/2019	2019/2020	2020/2021	2021/2022
1 Science Building 5,054 10,685 2015/2016 Hartnell College	61,592 99%						
2 Health Science and Nursing Building 3,442 7,277 2020/2021 Hartnell College						68,869 92%	

	2015/2016	2016/2017	2017/2018	2018/2019	2019/2020	2020/2021	2021/2022
Lecture Actual*/Projected WSCH	62,074	64,687	67,301	69,914	72,528	75,141	75,631
24,079 Cumulative Capacity	50,907	61,592	61,592	61,592	61,592	61,592	68,869
Capacity/Load Ratio	82%	95%	92%	88%	85%	82%	91%

Calif. Comm. Colleges	Five Year Construction Plan	5/2/2014
	Campus Laboratory Capacity/Load Ratios	

Hartnell College Page 19

Project Lab ASF	WSCH	Occupancy	2015/2016	2016/2017	2017/2018	2018/2019	2019/2020	2020/2021	2021/2022
Calaras Dadiel									
Science Buildi 10,967	ing 4,434	2015/2016	30,902						
Hartnell Colle		2013/2010	182%						

	2015/2016	2016/2017	2017/2018	2018/2019	2019/2020	2020/2021	2021/2022
Laboratory Actual*/Projected	WSCH 17,006	17,722	18,439	19,155	19,871	20,587	20,721
65,634 Cumulative Capac	ity 26,468	30,902	30,902	30,902	30,902	30,902	32,901
Capacity/Load Rat	io 156%	174%	168%	161%	156%	150%	159%

Calif. Comm. Colleges	Five Year Construction Plan	5/2/2014
	Campus Office Capacity/Load Ratios	
	Hartnell College	Page 20

o. Project									
Off ASF	FTE	Occupancy	2015/2016	2016/2017	2017/2018	2018/2019	2019/2020	2020/2021	2021/2022
1 Science Building 515 Hartnell College	4	2015/2016	302 116%						
<ul><li>Health Science ar</li><li>4,610</li><li>Hartnell College</li></ul>	nd Nurs 33	ing Building 2020/2021						335 108%	

	2015/2016	2016/2017	2017/2018	2018/2019	2019/2020	2020/2021	2021/2022
Office Actual*/Projected FTE	261	271	280	290	300	309	311
41,731 Cumulative Capacity	298	302	302	302	302	302	335
Capacity/Load Ratio	114%	111%	108%	104%	101%	98%	108%

Calif. Comm. Colleges	Five Year Construction Plan	5/2/2014	
Campus Library Capacity/Load Ratios			
	Hartnell College	Page 21	

No.	Project							
	Lib ASF Occupancy	2015/2016	2016/2017	2017/2018	2018/2019	2019/2020	2020/2021	2021/2022

	2015/2016	2016/2017	2017/2018	2018/2019	2019/2020	2020/2021	2021/2022
Library Actual*/Projected ASF	28,652	29,642	30,632	31,625	32,615	33,605	33,791
44,216 Cumulative Capacity	44,216	44,216	44,216	44,216	44,216	44,216	44,216
Capacity/Load Ratio	154%	149%	144%	140%	136%	132%	131%

Calif. Comm. Colleges Five Year Construction Plan 5/2/2014

### **Load Distribution and Staff Forecast**

Hartnell College Page 23

Campus Load Distribution
Reference: Chancellor's Office Forecast

	Instructional Staff FTE	Total Campus WSCH	Off-Campus WSCH	On-Campus WSCH	P.E. Laboratory WSCH	On-Campus Lecture WSCH	On-Campus Laboratory WSCH
Actual Fall							
2012	243	90,601	19,760	70,841	5,703	54,519	10,626
2013	223	94,967	15,670	79,297	6,090	57,411	15,796
Forecast							
2014	252	99,333	17,880	81,453	5,702	59,461	16,291
2015	261	103,698	18,666	85,032	5,952	62,074	17,006
2016	271	108,064	19,452	88,612	6,203	64,687	17,722
2017	280	112,430	20,237	92,193	6,453	67,301	18,439
2018	290	116,796	21,023	95,773	6,704	69,914	19,155
2019	300	121,162	21,809	99,353	6,955	72,528	19,871
2020	309	125,528	22,595	102,933	7,205	75,141	20,587

Calif. Comm. Colleges	Five Year Construction Plan	5/2/2014		
Load Distribution and Staff Forecast				
	Hartnell College	Page 24		

(a)	Total Certificated Instructional and Statutory Staff FTE (b)	Non-Instructional Portion of FTE (c)	Net Total Instructional and Statutory Staff FTE (b-c) (d)
Instructors	218.0		218.0
Counselors Include certificated special program coordinators, economic opportunity program, coordinators, statutory			
and Title 5 required staff, et. al.	27.0		27.0
Department Administrators	4.0		4.0
Librarians Include certificated director of audio/visual, et. al.	5.0	3.0	2.0
Institutional Administrators Include certificated persons with responsibilities covering the entire institution, such as Superintendent, Assistant Superintendent, President, Dean of Instruction, Director of Data Processing, et. al.	14.0	13.0	1.0
or Data Processing, et. al.			1.0
Fall 2014 Totals	268.0	16.0	252.0

Column (b) is the total number of Column (a) distributed to categories

Calif. Comm. Colleges	Five Year Construction Plan	5/2/2014		
Load Distribution and Staff Forecast				
	Hartnell College	Page 25		

(a)	Total Certificated Instructional and Statutory Staff FTE (b)	Non-Instructional Portion of FTE (c)	Net Total Instructional and Statutory Staff FTE (b-c) (d)
Instructors	227.0		227.0
Counselors Include certificated special program coordinators, economic opportunity program, coordinators, statutory	27.0		27.0
and Title 5 required staff, et. al.  Department Administrators	4.0		4.0
	4.0		4.0
Librarians Include certificated director of audio/visual, et. al.	5.0	3.0	2.0
Institutional Administrators Include certificated persons with responsibilities covering the entire institution, such as Superintendent, Assistant Superintendent, President, Dean of Instruction, Director of Data Processing, et. al.	14.0	13.0	1.0
Fall 2015 Totals	277.0	16.0	261.0

Column (b) is the total number of Column (a) distributed to categories

Calif. Comm. Colleges	Five Year Construction Plan	5/2/2014		
Load Distribution and Staff Forecast				
	Hartnell College	Page 26		

(a)	Total Certificated Instructional and Statutory Staff FTE (b)	Non-Instructional Portion of FTE (c)	Net Total Instructional and Statutory Staff FTE (b-c) (d)
Instructors	237.0		237.0
Counselors Include certificated special program coordinators, economic opportunity program, coordinators, statutory			
and Title 5 required staff, et. al.	27.0		27.0
Department Administrators	4.0		4.0
Librarians Include certificated director of audio/visual, et. al.	5.0	3.0	2.0
Institutional Administrators Include certificated persons with responsibilities covering the entire institution, such as Superintendent, Assistant Superintendent, President, Dean of Instruction, Director	14.0	42.0	10
of Data Processing, et. al.	14.0	13.0	1.0
Fall 2016 Totals	287.0	16.0	271.0

Column (b) is the total number of Column (a) distributed to categories

Calif. Comm. Colleges	Five Year Construction Plan	5/2/2014
•	Load Distribution and Staff Forecast	

Hartnell College

Page 27

Campus Worksheet for Computing FTE Instruction Staff
College Instructional Staff, Fall Term. Included are all certificated staff for day,
extended day, and adult education except those whose office is located off-campus.

(a)	Total Certificated Instructional and Statutory Staff FTE (b)	Non-Instructional Portion of FTE (c)	Net Total Instructional and Statutory Staff FTE (b-c) (d)
Instructors	246.0		246.0
Counselors Include certificated special program coordinators, economic opportunity program, coordinators, statutory and Title 5 required staff, et. al.	27.0		27.0
Department Administrators	4.0		4.0
Librarians Include certificated director of audio/visual, et. al.	5.0	3.0	2.0
Institutional Administrators Include certificated persons with responsibilities covering the entire institution, such as Superintendent, Assistant Superintendent, President, Dean of Instruction, Director of Data Processing, et. al.	14.0	13.0	1.0
Fall 2017 Totals	296.0	16.0	280.0

Column (b) is the total number of Column (a) distributed to categories

Calif. Comm. Colleges	Five Year Construction Plan	5/2/2014
	Load Distribution and Staff Forecast	
	Hartnell College	Page 28

(a)	Total Certificated Instructional and Statutory Staff FTE (b)	Non-Instructional Portion of FTE (c)	Net Total Instructional and Statutory Staff FTE (b-c) (d)
Instructors	256.0		256.0
Counselors Include certificated special program coordinators, economic opportunity program, coordinators, statutory	27.0		27.0
and Title 5 required staff, et. al.	27.0		27.0
Department Administrators	4.0		4.0
Librarians Include certificated director of audio/visual, et. al.	5.0	3.0	2.0
Institutional Administrators Include certificated persons with responsibilities covering the entire institution, such as Superintendent, Assistant Superintendent, President, Dean of Instruction, Director of Data Processing, et. al.	14.0	13.0	1.0
Fall 2018 Totals	306.0	16.0	290.0

Column (b) is the total number of Column (a) distributed to categories

Calif. Comm. Colleges	Five Year Construction Plan	5/2/2014
	Load Distribution and Staff Forecast	
	Hartnell College	Page 29

2.0

(a)	Total Certificated Instructional and Statutory Staff FTE (b)	Non-Instructional Portion of FTE (c)	Net Total Instructional and Statutory Staff FTE (b-c) (d)
Instructors	266.0		266.0
Counselors Include certificated special program coordinators, economic opportunity program, coordinators, statutory			
and Title 5 required staff, et. al.	27.0		27.0
Department Administrators	4.0		4.0
Librarians Include certificated director of audio/visual, et. al.	5.0	3.0	2.0
Institutional Administrators Include certificated persons with responsibilities covering the entire institution, such as Superintendent, Assistant Superintendent, President, Dean of Instruction, Director	410	40.0	
of Data Processing, et. al.	14.0	13.0	1.0
Fall 2019 Totals	316.0	16.0	300.0

Column (b) is the total number of Column (a) distributed to 48.ET BTeboC1.79n BT 251 737.1 Td -6.9 T82 Ts (College Inst distrc total numbractutory ).4 T.52 Td -9 m2l.

Calif. Comm. Colleges	Five Year Construction Plan	5/2/2014
	Load Distribution and Staff Forecast	
	Hartnell College	Page 30

2.0

(a)	Total Certificated Instructional and Statutory Staff FTE (b)	Non-Instructional Portion of FTE (c)	Net Total Instructional and Statutory Staff FTE (b-c) (d)
Instructors	275.0		275.0
Counselors Include certificated special program coordinators, economic opportunity program, coordinators, statutory			
and Title 5 required staff, et. al.	27.0		27.0
Department Administrators	4.0		4.0
Librarians Include certificated director of audio/visual, et. al.	5.0	3.0	2.0
Institutional Administrators Include certificated persons with responsibilities covering the entire institution, such as Superintendent, Assistant Superintendent, President, Dean of Instruction, Director of Data Processing, et. al.	14.0	13.0	1.0
Fall 2020 Totals	325.0	16.0	309.0

Column (b) is the total number of Column (a) distributed to 48.ET BTeboC1.79n BT 251 737.1 Td -6.9 T82 Ts (College Inst distrc total numbractutory ).4 T.52 Td -9 m2l.

Calif. Comm. Colleges	Five Year Construction Plan	5/2/2014
	Cum Sum of Existing and Proposed Space, 2015 - 2021	
	Hartnell College	Page 31
Cumulative Summary of Existing	and Proposed Areas, 2015-2021	
Drigrity and		
Priority and Year of		
Occupancy		
(a)		

Calif. Comm. Colleges	Five Year C	Construction Plan			5	5/2/2014	
	Capacity of Net Ex	cisting On-Campເ	is ASF				
	Hartr	nell College				Page 32	
Classrooms, Classroom Service	(Room Type 100's)			Net ASF	ASF/100 <b>Canat</b>	Capacity c <b>orlei</b> /S <b>2</b> H.	
			Totals	24,079	47.3	50,907	

Calif. Comm. Colleges	Five Year (	Construction Plan	5/2/2014
	Project In	tent And Scope	
	Hartr	nell College	Page 33
District Priority :	1 Science Building		
Project Type:	J	New Construction	☐ Reconstruction
	□ Replacement	☐ Infrastructure	☐ Equipment
Total Estimated Costs :	\$28,065,000		
Anticipated Source(s) of Funds :	Non-State		
Type of construction:			
Seismic Retrofit :			
If Existing - Age :			
If Existing - Condition :			

### **Anticipated Time Schedule**

	Land Acquisition	Preliminary Plans	Working Drawing	Construction	Equipment	Occupancy
Year		2012/2013	2012/2013	2013/2014	2014/2015	2015/2016
Estimated Cost		\$1,000,000	\$1,098,000	\$24,660,000	\$1,307,000	

### Explain why this project is needed:

This project proposes to demolish the existing Science building (Merrill Hall) and construct a new Science Building with expanded space to accommodate growth in the Physical and Biological Sciences. The current Science building was constructed in 1964 and does not meet current building codes or the Americans with Disabilities Act (ADA). Because of the major changes in building codes in the Science area, the most cost effective alternative is to demolish the 43,337 gross square foot building and construct a new 21st century, technologically smart Science Building.

Five Year Construction Plan	5/2/2014
Project Intent And Scope	
Hartnell College	Page 34
	Project Intent And Scope

Calif. Comm. Colleges	Five Year	Construction Plan	5/2/2014
	Project Ir	ntent And Scope	
	Hart	nell College	Page 35
District Priority :	2 Health Science and N	lursing Building	
		0	_
Project Type:	☐ Site Acquisition		☐ Reconstruction
	☐ Replacement	☐ Infrastructure	☐ Equipment
Total Estimated Costs :	\$10,494,000		
Anticipated Source(s) of Funds :	Non-State		
Type of construction:			
Seismic Retrofit :			
If Existing - Age :			
If Existing - Condition :			

### **Anticipated Time Schedule**

	Land Acquisition	Preliminary Plans	Working Drawing	Construction	Equipment	Occupancy
Year		2017/2018	2017/2018	2018/2019	2018/2019	2020/2021
Estimated Cost		\$428,000	\$445,000	\$9,213,000	\$408,000	

### Explain why this project is needed:

Currently the college's Nursing program is temporarily housed in the CALL building since moving onsite offsite from the formerly leased Natividad Medical Center. The program's are expanding and in order to serve the needs of the community appropriately, a permanent facility is needed. The project will construct a 13,330 asf building consisting of 4,278 asf in lecture, 3,442 asf in lab, 4,610 asf of faculty offices and a 1,000 asf meeting room to accommodate the growing programs.

Calif. Comm. Colleges	Five Year Construction Plan	5/2/2014
	Project Intent And Scope	
	Hartnell College	Page 36
	·	
District Priority No :	2 Hoalth Science and Nursing Building	
District Priority No.:	2 Health Science and Nursing Building	

Calif. Comm. Colleges		Five Year Construction Plan						5/2/2014		
~		Project I	ntent And So	ope						
		_	tnell College	•				Page 38		
								9		
District Priority No.:	3 CAB ADA Compli	ance (Exteri	or)							
Outline of Project Space	e - Buildings and Re	modelings								
	Classroom Type 100's	Laboratory 210 - 255	Office Type 300's	Library Type 400's	AV - TV 530 - 535	All Oth	ner	Total ASF		
Project Primary	1003	210 - 233	3003	4003	330 - 333	All Oll	ici	Total ASI		
Project Secondary										
Project Net ASF										
Project Net Capacity										
<u>,,,,,,</u>										
						Net	ASF/100	Capacity		
Classrooms, Classroom Service (Roo	om Type 100's)					ASF	WSCH	WSCH		
			С	lassroom Totals		0	47.3	0		
					>					
Laboratories and Labora	atory Service Areas  Total ASETotal A		es 210, 215, 2	220, 225, 230,	235, 255)					
_	rimary Effect	JI								

Calif. Comm. Colleges

Calif. Comm. Colleges		Five Year	Construction	Plan			5	5/2/2014
		Project I	ntent And S	cope				
		Har	tnell College					Page 40
District Priority No.:	4 CAB Elevator							
Outline of Project Space	- Buildings and Re	modelings						
•	Classroom Type 100's	Laboratory 210 - 255	Office Type 300's	Library Type 400's	AV - TV 530 - 535	All Otl	ner	Total ASF
Project Primary								
Project Secondary								
Project Net ASF								
Project Not Canacity								
Project Net Capacity								
						Net	ASF/100	Capacity
Classrooms, Classroom Service (Roon	m Type 100's)					ASF	WSCH	WSCH
			(	Classroom Totals		0	47.3	0
Laboratories and Labora	tory Service Areas	(Room Type	s 210, 215,	220, 225, 230,	235, 255)			

Calif. Comm. Colleges	Five Year	Construction Plan	5/2/2014
	Project Ir	ntent And Scope	
	Hart	nell College	Page 41
District Priority	5 Modernization of Me	rrill Hall	
Project Type	: Site Acquisition	☐ New Construction	

Calif. Comm. Colleges		F	ive Year	Construction	n Plan			Ę	5/2/2014
		Pr	oject Ir	ntent And S	Scope				
			Hart	nell College					Page 42
District Priority No.:	5 Modernization	of Meri	rill Hall						
Outline of Project Space	Ruildings and E	omodo	alinas						
Outilile of Froject Space	Classroom Type	Labo	oratory	Office Type	Library Type	AV - TV			
	100's	210	- 255	300's	400's	530 - 535	All Ot	her	Total ASF
Project Primary									
Project Secondary									
Project Net ASF									
Duningt Not Compaits									
Project Net Capacity									
							Net	ASF/100	Capacity
Classrooms, Classroom Service (Roor	m Type 100's)						ASF	WSCH	WSCH
					Classroom Totals		0	47.3	0
					Classiconi rotals		U	47.3	U
		<b>(</b> 5	_						
Laboratories and Labora	ntory Service Area	s (Roo	m Types	s 210, 215	, 220, 225, 230,	235, 255)			
	imary Effect	s (Roo	m Types	s 210, 215	, 220, 225, 230,	235, 255) Secondary Ef	<sup>r</sup> ect	ASF/100	Capacity

Office and Office Service Areas (Room Type 300's)

0

Net ASF

0

ASF per FTE

140

0

Capacity FTE

0.00